American Funds American Balanced R6 RLBGX

Benchmark

Morningstar Mod Tgt Risk TR USD

Investment Objective & Strategy

From investment's prospectus

The investment seeks conservation of capital, current income and long-term growth of capital and income.

The fund uses a balanced approach to invest in a broad range of securities, including common stocks and investment-grade bonds. It also invests in securities issued and guaranteed by the U.S. government and by federal agencies and instrumentalities. In addition, the fund may invest a portion of its assets in common stocks, most of which have a history of paying dividends, bonds and other securities of issuers domiciled outside the United States.

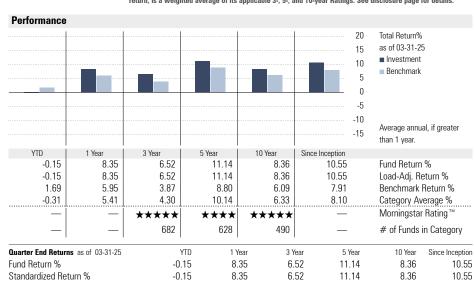
Fees and Expenses as of 03-01-25						
Prospectus Net Expense Ratio						
Total Annual Operating Expense						
Maximum Sales Charge						
12b-1 Fee						
Redemption Fee/Term	1		_			
Waiver Data	Туре	Exp. Date	%			
—	—	—	_			
Operations and Manage	ment					
Fund Inception Date	Inception Date 05-01-09					
Portfolio Manager(s)		Hilda L. Applbaum, CFA				
		Alan N. Berro, CFA				
Name of Issuer		American Funds				
Telephone		800-421-4225				
Web Site		www.americanfunds.com				

Benchmark Description: Morningstar Mod Tgt Risk TR USD

The Morningstar Target Risk Index family is designed to meet the needs of investors who would like to maintain a target level of equity exposure through a portfolio diversified across equities, bonds and inflation-hedged instruments. The Morningstar Moderate Target Risk Index seeks approximately 60% exposure to global equity markets. This Index does not incorporate Environmental, Social, or Governance (ESG) criteria.

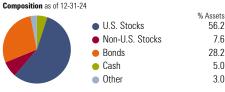
Category Description: Moderate Allocation

Funds in allocation categories seek to provide both income and capital appreciation by primarily investing in multiple asset classes, including stocks, bonds, and cash. These moderate strategies seek to balance preservation of capital with appreciation. They typically expect volatility similar to a strategic equity exposure between 50% and 70%.



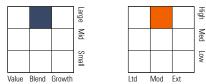
Performance Disclosure: The performance data quoted represents past performance and does not guarantee future results. The investment return and principal value of an investment will fluctuate; thus an investor's shares, when redeemed, may be worth more or less than their original cost. Current performance may be lower or higher than return data quoted herein. For performance data current to the most recent month-end please visit the website listed under Operations and Management on this page.

Portfolio Analysis as of 12-31-24



Top 10 Holdings as of 12-31-24	% Assets
Broadcom Inc	6.01
Microsoft Corp	3.30
Cap Grp Cent Fd Ser li	2.73
Taiwan Semiconductor Manufacturing Co Lt	2.07
Meta Platforms Inc Class A	1.92
Philip Morris International Inc	1.83
Alphabet Inc Class C	1.79
Amazon.com Inc	1.78
UnitedHealth Group Inc	1.49
Apple Inc	1.32
Total Number of Stock Holdings	201
Total Number of Bond Holdings	3499
Annual Turnover Ratio %	44.00
Total Fund Assets (\$mil)	233,537.43

Morningstar Style Box[™] as of 12-31-24(EQ) ; 12-31-24(F-I)



Morningstar Sectors as of	12-31-24	% Fund	S&P 500 %
✤ Cyclical		25.76	28.62
🚨 Basic Materials		2.77	1.79
🗢 Consumer Cyclical		7.69	10.35
😝 Financial Services		13.57	14.21
🔂 Real Estate		1.73	2.27
vv Sensitive		52.56	51.45
Communication Se	ervices	10.58	9.33
Energy		4.61	3.66
Industrials		10.14	7.46
Technology		27.23	31.00
→ Defensive		21.69	19.94
📜 Consumer Defensi	ve	7.85	6.03
🕂 Healthcare		10.91	11.19
💟 Utilities		2.93	2.72

Principal Risks as of 12-31-24

Foreign Securities, Loss of Money, Not FDIC Insured, Growth Investing, Active Management, Income, Issuer, Market/Market Volatility, Restricted/Illiquid Securities, U.S. Government Obligations, Fixed-Income Securities

©2025 Morningstar, Inc., Morningstar Investment Profiles [™] 312-696-6000. All rights reserved. The information contained herein: (1) is proprietary to Morningstar and/or its content providers; (2) may not be copied or distributed and (3) is not warranted to be accurate, complete or timely. Neither Morningstar nor its content providers are responsible for any damages or losses arising from any use of information. Past performance is no guarantee of future performance. Visit our investment website www.morningstar.com.



Overall Morningstar Rating™ Morningstar Return Morningstar Risk ★★★★★ High Below Average

Out of 682 Moderate Allocation funds. An investment's overall Morningstar Rating, based on its risk-adjusted return, is a weighted average of its applicable 3-, 5-, and 10-year Ratings. See disclosure page for details.